
HOW TO SLING WITH TRIANGULAR TRUSS








2 SLINGS, CHOKES ON TOP CHORDS

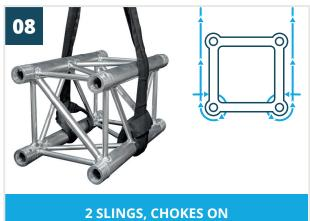




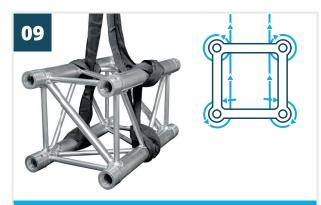


HOW TO SLING WITH SQUARE TRUSS





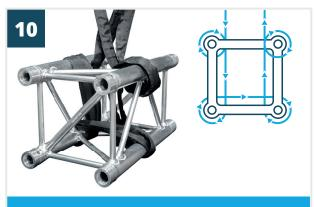
BOTTOM CHORDS



2 SLINGS, CHOKES ON BOTTOM CHORDS WITH WRAPS ON TOP CHORDS



ON TOP CHORDS



1 SLING, CHOKES ON BOTTOM CHORDS WITH WRAPS ON TOP CHORDS

Do you have any further questions?

Don't hesitate to contact us. We are happy to help you.





0546 700 200 info@stageroads.nl www.stageroads.nl